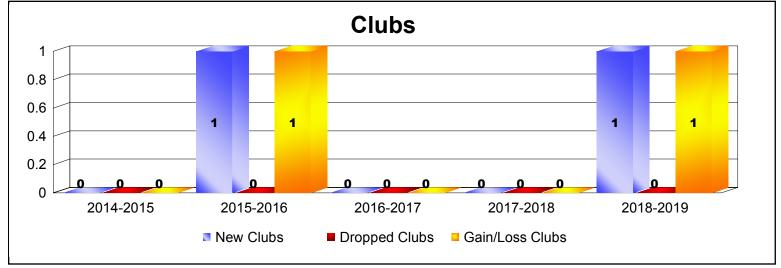
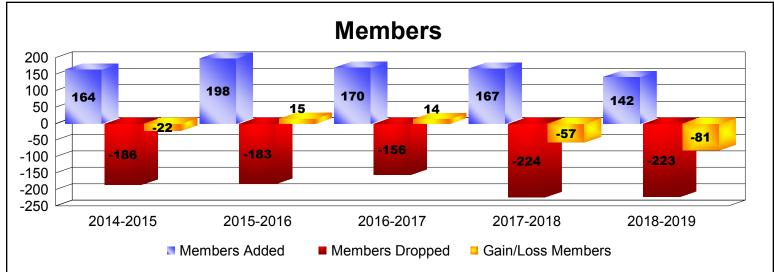
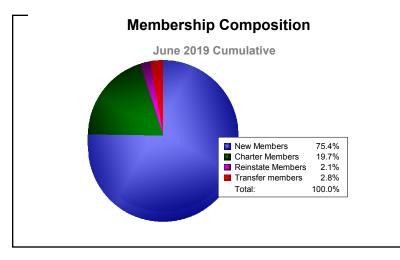
District 24 C

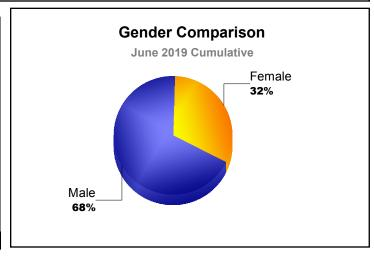
As of June 2019 Cumulative

Year	New Clubs	Dropped Clubs	Gain/ Loss Clubs	New Members	Charter Members	Reinstate Members	Transfer Members	Total Member Added	Total Members Dropped	Gain/ Loss Members
2014-2015	0	0	0	156	0	8	0	164	-186	-22
2015-2016	1	0	1	156	19	10	13	198	-183	15
2016-2017	0	0	0	144	1	10	15	170	-156	14
2017-2018	0	0	0	155	0	3	9	167	-224	-57
2018-2019	1	0	1	107	28	3	4	142	-223	-81
Average	0	0	0	144	10	7	8	168	-194	-26









MBR0065 Page 1 of 1 10/3/2019 3:10:44PM